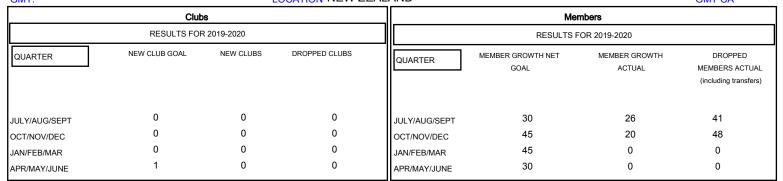
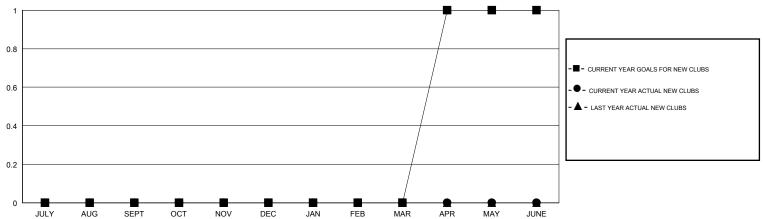
## MONTHLY MEMBERSHIP PROGRESS REPORT

## District 202 K

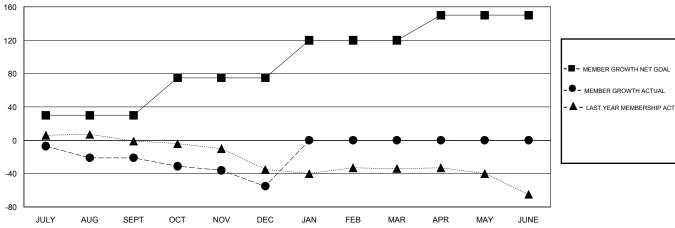
**LOCATION NEW ZEALAND** GMT: **GMT CA** 



## GOALS AND ACTUAL NEW CLUBS CUMULATIVE



## GOALS AND ACTUAL MEMBERS CUMULATIVE



■-	MEMBER GROWTH NET GOAL	

Results as of: 12/31/2019

- LAST YEAR MEMBERSHIP ACTUAL

DROPPED CLUBS: 0	
DROPPED MEMBERS	
DECEASED	11
CLUB CANCELLED	0
OTHER	76
TOTAL	87

	18 CLUBS OF 71 ADDED 1 OR MORE	GENDER DISTRIBUTION		
	NEW MEMBERS	MALE	973 (68.33%)	
╡		FEMALE	451 (31.67%)	
CLICK HERE FOR CUMULATIVE		TOTAL FAMILY UNIT MEMBERS		197

MEMBERSHIP DATA FAMILY MEMBERS PAYING HALF DUES

99